PC Board Mountable Power Supplies



Description

CALEX produces the highest quality, most dependable power supplies in the industry. These rugged units are reliable, cost effective power sources for use with a wide variety of operational amplifiers, function modules, and data conversion circuits. All units employ industry standard pin configurations for system upgrading by replacement of or substitution for supplies from other manufacturers.

All CALEX power supplies feature a 5 Year Warranty and are characterized by tight regulation, low noise, and outstanding stability. The short circuit protection features current limiting and will withstand momentary short to common.

Common Specifications

DISCONTINUED PRODUCTS 100 ±10 VAC (add "-100" to model number) 100/220/230/240

220 ±10 VAC (add "-220" to model number)

230 ±10 VAC (add "-230" to model number)

240 ±10 VAC (add "-240" to model number)

Selection Chart

Output Voltage VDC	Output Current mA	Voltage Accuracy	Line & Load Regulation Maximum	Noise & Ripple mV RMS	Case Size	Unit Weight (oz.)	Model Number
Single Output							
5	500	±1.0%	±0.10%	1	B1	11.2	1.5.500
5	1000	±1.0%	±0.10%	1	B2	17.5	1.5.1000
5*	1000	±1.0%	±0.10%	1	B2	17.5	1.5.1000-DV
5	2000	±1.0%	±0.20%	2	В3	22.2	1.5.2000
5*	2000	±1.0%	±0.20%	2	В3	22.2	1.5.2000-DV
9	1000	±0.5%	±0.10%	2	B3	22.2	1.9.1000
10	750	±1.0%	±0.10%	1	В3	22.2	1.10.750
12	480	±0.5%	±0.04%	2	B2	17.5	1.12.480
12*	480	±0.5%	±0.04%	2	B2	17.5	1.12.480-DV
12	750	±0.5%	±0.04%	2	B3	22.2	1.12.750
15	400	±0.5%	±0.04%	2	B2	17.5	1.15.400
15	600	±0.5%	±0.04%	2	B3	22.2	1.15.600
18	500	±0.5%	±0.04%	2	B3	22.2	1.18.500
24	375	±0.5%	±0.04%	2	В3	22.2	1.24.375
Dual Output							
±5	±750	±1.0%	±0.10%	1 1	B3	22.2	2.5.750
±12	±120	±0.5%	±0.04%	1	B1	11.2	2.12.120
±12	±240	±0.5%	±0.04%	1	B2	17.5	2.12.240
±12*	±240	±0.5%	±0.04%	1	B2	17.5	2.12.240-DV
±12	±360	±0.5%	±0.04%	2	В3	22.2	2.12.360
±15	±100	±0.5%	±0.04%	1	B1	11.2	2.15.100
±15	±200	±0.5%	±0.04%	1	B2	17.5	2.15.200
±15*	±200	±0.5%	±0.04%	1	B2	17.5	2.15.200-DV
±15	±200	±0.5%	±0.04%	1	B2	17.5	7010
±15	±350	±0.5%	±0.04%	2	B3	22.2	2.15.350
Triple Output	•	•	•			•	
±12 & 5	±100 600	±1.0%	±0.10%***	2	B2	17.5	3.12.5
±15 & 5	±100 500	±1.0%	±0.10%	2	B2	17.5	3.15.5
±12 & 5	±125 1000	±1.0%	±0.20%	2	В3	22.2	3.12.1000
±15 & 5	±100 1000	±1.0%	±0.20%	2	В3	22.2	3.15.1000

^{*}Dual AC Input 115/230 VAC

^{***}The +5V output load regulation in the 3.12.5-100 and 3.12.5-115 models is 0.20%



Ph: 925-687-4411

www.calex.com

Email: sales@calex.com

PC Board Mountable Power Supplies

Specifications

All Parameters measured at 25°c, nominal input voltage and full rated load unless otherwise noted.

All Models			Unit			
Input Frequency Range	TYP	50 to 60	Hz			
Short Circuit Protection	TYP	Current Limiting (Will withstand momentary short to Common)				
Isolation						
Isolation Resistance	MIN	50	megohm			
Isolation Voltage *	MIN	1200 - 1500	VRMS			
Input to Output Capacitance *	TYP	50 - 250	pF			
Environmental						
Case Operating Range No Derating	MIN MAX	-25 +50	°C			
Storage Range	MIN MAX	-25 +85	°C			
Temperature Coefficient	TYP	±0.01	%/°C			
Case		B1, B2 & B3				
Mounting Kits		MK215-022 & MK215-08BDV				

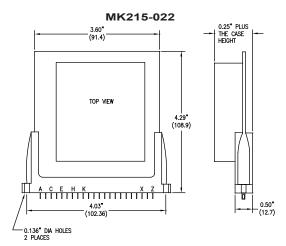
^{*} Contact CALEX for information on exact model, call (800) 542-3355 or (925) 687-4411.

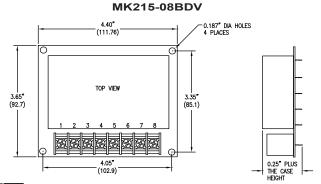
Specifications subject to change without notice.

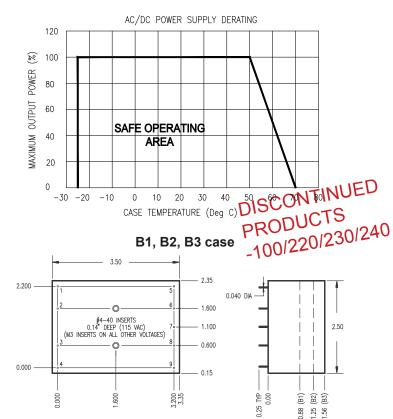
Single 5 Volt output models have output overvoltage protection which operates between 5.8V and 6.85 Volts. Power must be removed to

Power Supply Mounting Kit Options

Two types of mounting kits are available for convieneint installations of CALEX power supplies. The MK215-22 consists of a PC card with a 22-pin connector for use in racks. The alternative, our MK215-08BDV, employs a barrier strip type connector for chassis mount applications. Two screws hold the power supply firmly in place on the PC card without the need of soldering.







Pin Assignments					
Pin	Function				
9	+Output Voltage				
5	-Output Voltage				
7	Common				
5	On Single Output Common is also connected to Pin 5				
8	On Triple Units 5V Output				
6	On Triple Units 5V Common (Isolated from ± Common				
1 or 1A 4 or 4A	AC Input 100, 115, 220, 230, 240 VAC AC Input and DC Units				
Jumper 2 & 3	DV Units - 230 V				
Jumper 1 to 3 & 2 to 4	DV Units - 115V				

Mechanical tolerances unless otherwise noted:

X.XX dimensions: ±0.020 inches X.XXX dimensions: ±0.005 inches

Case to Mounting Kit Connections						
Case Pin	MK215-022	MK215-08BDV				
1, 1A	X	2				
2	-	-				
3	-	-				
4, 4A	Z	1				
5	K	6				
6	Н	5				
7	E	7				
8	С	4				
9	A	8				

Pins not refrenced are not inserted in the case

2401 Stanwell Drive, Concord Ca. 94520

Ph: 925-687-4411

Fax: 925-687-3333 www.calex.com ECO # 050405-1, 071109-1, 080725-2, 101028-1

Email: sales@calex.com