

# **Subminiature Power Supplies**

# Description

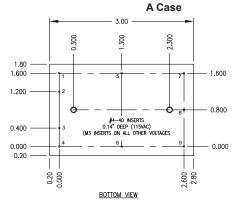
These rugged power supplies are available in a variety of output voltages from +5 Volts to 15 Volts. Our high performance supplies carry the same 5 year Warranty as all other CALEX DISCONTINUED power supplies.


Input Voltages 100 ±10 VAC (add "-100" to model number) 115 ±10 VAC (add "-115" to model number) 220 ±10 VAC (add " -115" to model number) 230 ±10 VAC (add "-230" to model number) 240 ±10 VAC (add "-240" to model number)

# Selection Chart

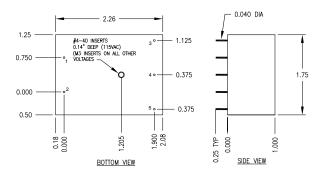
Output Voltage VDC	Output Current mA	Voltage Accuracy	Line & Load Regulation Maximum	Noise & Ripple mv RMS	Case Size	Unit Weight (oz.)	Model Number
5	250	±1.0%	±0.20%	2	С	5.7	21-30
12	120	±0.5%	±0.20%	2	С	5.7	21-12
±12	±120	±0.5%	±0.04%	2	A	8.1	22-120
±15	±50	±0.5%	±0.20%	2	С	5.7	22-40
±15	±100	±0.5%	±0.04%	2	A	8.1	22-100

All units for 50 Hz operation derate output current 50%





C Case



Mechanical tolerances unless otherwise noted: X.XX dimensions: ±0.020 inches X.XXX dimensions: ±0.005 inches

	Model					
Pin	21-30	21-12	22-120	22-40	22-100	
1	AC IN	AC IN	-	AC IN	-	
2	AC IN	AC IN	AC IN	AC IN	AC IN	
3	CMN	CMN	AC IN	-15	AC IN	
4	-	-	-	CMN	-	
5	+5	+12	-unregulated	+15	-unregulated	
6	-	-	+unregulated	-	+unregulated	
7	-	-	-12 regulated	-	-15 regulated	
8	-	-	CMN	-	CMN	
9	-	-	+12 regulated	-	+15 regulated	

Pins not referenced are not installed in case



# **Subminiature Power Supplies**

## **Specifications**

All Parameters measured at 25°C, nominal input voltage and full rated load unless otherwise noted.

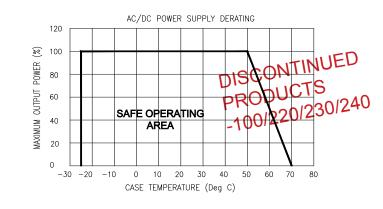
All Models		Unit				
Input Frequency Range	TYP	50 to 60	Hz			
Short Circuit Protection	Foldback Current Limiting: 22-120 & 22-100 Current Limiting: 21-30, 21-12 & 22-40					
Isolation						
Isolation Resistance	MIN	50	megohm			
Isolation Voltage *	MIN	1000	VRMS			
Input to Output Capacitance *	TYP	50 - 250	pF			
Environmental						
Case Operating Range No Derating	MIN MAX	-25 +50	°C			
Storage Range	MIN MAX	-25 +85	°C			
Temperature Coefficient	TYP	±0.01	%/°C			
Case		A, C				
Mounting Kits	MK08B, MK22-08B					

\* Contact CALEX for information on exact model, call (800) 542-3355 or (925) 687-4411.

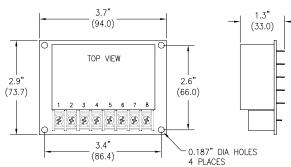
Specifications subject to change without notice.

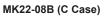
## **Mounting Kits**

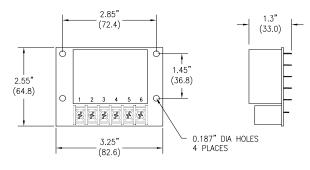
The mounting kit employs a barrier strip for chassis mount applications. The modules can be firmly attached to either with a set of mounting screws.



## MK08B (A Case)







Case to Mounting Kit Connections						
CASE	A	С	Α	С		
1	-	1	-	Р		
2	2	2	Р	S		
3	3	6	S	С		
4	-	5	-	J		
5	5	4	E	А		
6	4	-	L	-		
7	8	-	С	-		
8	7	-	J	-		
9	6	-	A	-		